

X

इंटरनेट



Disclosure to Promote the Right To Information

Whereas the Parliament of India has set out to provide a practical regime of right to information for citizens to secure access to information under the control of public authorities, in order to promote transparency and accountability in the working of every public authority, and whereas the attached publication of the Bureau of Indian Standards is of particular interest to the public, particularly disadvantaged communities and those engaged in the pursuit of education and knowledge, the attached public safety standard is made available to promote the timely dissemination of this information in an accurate manner to the public.

"जानने का अधिकार, जीने का अधिकार" Mazdoor Kisan Shakti Sangathan "The Right to Information, The Right to Live"

"पुराने को छोड नये के तरफ" Jawaharlal Nehru "Step Out From the Old to the New"

मानक

IS 383 (1970): Specification for Coarse and Fine Aggregates From Natural Sources For Concrete [CED 2: Cement and Concrete]





611111111

Made Available By Public.Resource.Org

"ज्ञान से एक नये भारत का निर्माण″ Satyanarayan Gangaram Pitroda "Invent a New India Using Knowledge"

RIGHT TO INFORMATION "ज्ञान एक ऐसा खजाना है जो कभी चुराया नहीं जा सकता Bhartrhari-Nītiśatakam "Knowledge is such a treasure which cannot be stolen"



BLANK PAGE



PROTECTED BY COPYRIGHT

Indian Standard

SPECIFICATION FOR COARSE AND FINE AGGREGATES FROM NATURAL SOURCES FOR CONCRETE

(Second Revision)

Ninth Reprint SEPTEMBER 1993

UDC 691.322

© Copyright 1971

BUREAU OF INDIAN STANDARDS MANAK BHAVAN, 9 BAHADUR SHAH ZAFAR MARG NEW DELHI 110002

April 1971

Gr 5

Indian Standard

SPECIFICATION FOR COARSE AND FINE AGGREGATES FROM NATURAL SOURCES FOR CONCRETE

(Second Revision)

| Cement and Conc | rete Sectional Committee, BDC 2 |
|---|---|
| Chairman | Representing |
| Shri J. Datt | The Concrete Association of India, Bombay |
| Members | |
| SHRI M. A. MEHTA (Alternate : Shri J. Datt) | to |
| DR A. S. BHADURI | National Test House, Calcutta |
| Shri E. K. Ramachandran (Shri P. S. Bhatnagar | |
| SHRI A. M. SINGAL (Alternate) | Beas Designs Organization, New Delhi |
| SHRI A. K. CHATTERJI | Central Building Research Institute (CSIR), Roorkee |
| SHRI J. S. SHARMA (Alternate) | |
| DIRECTOR | Central Road Research Institute (CSIR), New Delhi |
| DR R. K. GHOSH (Alternate) DIRECTOR (CSM) | Contract Water & Damas Commission New Field: |
| DIRECTOR (DAMS III) (Altern | Central Water & Power Commission, New Delhi |
| DIRECTOR | National Buildings Organization, New Delhi |
| SHRI G. C. MATHUR (Alternate |) |
| DIRECTOR-IN-CHARGE (NR) | Geological Survey of India, Lucknow |
| ENGINEER-IN-CHIEF SUPERINTENDING ENGINEER, | Central Public Works Department, New Delhi |
| 2nd Circle (Alternate) | |
| SHRI K. C. GHOSAL | Sahu Cement Service, New Delhi |
| DR R. K. GHOSH | Indian Roads Congress, New Delhi |
| DR R. R. HATTIANGADI | The Associated Cement Companies Ltd, Bombay |
| SHRI P. J. JAGUS (Alternate) JOINT DIRECTOR, STANDARDS | Research, Designs & Standards Organization |
| (B&S) | (Ministry of Railways) |
| DEPUTY DIRECTOR, STAND- | |
| ARDS (B & S) (Alternate) | |
| Shri S. B. Joshi Shri M. T. Kanse | S. B. Joshi & Co Ltd, Bombay Directorate General of Supplies and Disposals |
| SHRI M. I. KANSE Shri Kartik Prasad | Roads Wing (Ministry of Transport and Shipping) |
| SHRI S. L. KATHURIA (Alterna | |
| · · · · · | |

(Continued on page 2)

BUREAU OF INDIAN STANDARDS MANAK BHAVAN, 9 BAHADUR SHAH ZAFAR MARG NEW DELHI 110002

(Continued from page 1)

Members

Shri S. R. Kulkarni Shri Erach A. Nadirshah Shri K. K. Nambiar

BRIG NARESH PRASAD COL J. M. TOLANI (Alternate) PROF G. S. RAMASWAMY

DR N. S. BHAL (Alternate)

Representing

M. N. Dastur & Co (P) Ltd, Calcutta The Institution of Engineers (India), Calcutta In personal capacity ('Ramanalaya', 11 First Crescent Park Road, Gandhinagar, Adyar, Madras 20) Engineer-in-Chief's Branch, Army Headquarters
Structural Engineering Research Centre (CSIR), Roorkee
Gammon India Ltd, Bombay

 SHRI T. N. S. RAO
 Gammor

 SHRI S. R. PINHEIRO (Alternate)

 SHRI K. G. SALVI
 Hindusta

 SHRI K. G. L. KASLIWAL (Alternate)

 SECRETARY
 Central I

 SHRI K. A. SUBRAMANIAM
 The Ind

 SHRI T. S. RAMAOHANDRAN (Alternate)

 SHRI A. V. RAMAOHANDRAN (Alternate)

 SHRI A. V. RAMANA (Alternate)

 DR H. C. VISVESVARAYA
 Cement I

 SHRI R. NAGARAJAN,
 Director

 Director (Civ Engg)
 Director

Central Board of Irrigation & Power, New Delhi The India Cement Ltd, Madras Alternate) Dalmia Cement (Bharat) Ltd, New Delhi

Hindustan Housing Factory Ltd, New Delhi

Cement Research Institute of India, New Delhi Director General, BIS (Ex-officio Member)

Secretary

SHRI Y. R. TANEJA

Deputy Director (Civ Engg), BIS

Concrete Subcommittee, BDC 2:2

Convener

SHRI S. B. JOSHI

S. B. Joshi & Co Ltd, Bombay

Members

Central Building DR S. M. K. CHETTY Research Institute (CSIR), Roorkee SHRI C. A. TANEJA (Alternate) In personal capacity (' Shrikunj', Near Parkash Housing SHRI B. K. CHORSI Society, Athwa Lines, Surat) The Concrete Association of India, Bombay SHBI J. DATT SHRI C. L. N. IYENGAR (Alternate) DEPUTY DIRECTOR, STANDARDS Research, Designs & Standards Organization (B&S) (Ministry of Railways) ASSISTANT DIRECTOR, STAND-ABDS, M/C (Alternate) DIRECTOR Engineering Research Laboratories, Hyderabad DIBECTOR (CSM) Central Water & Power Commission, New Delhi DIRECTOR (DAMS III) (Alternate) DIBECTOR-IN-CHARGE Geological Survey of India, Lucknow

(Continued on page 19)

$\mathbf{2}$

Indian Standard

SPECIFICATION FOR COARSE AND FINE AGGREGATES FROM NATURAL SOURCES FOR CONCRETE

(Second Revision)

$\mathbf{0.} \quad \mathbf{FOREWORD}$

0.1 This Indian Standard (Second Revision) was adopted by the Indian Standards Institution on 25 September 1970, after the draft finalized by the Cement and Concrete Sectional Committee had been approved by the Civil Engineering Division Council.

0.2 This standard was first published in 1952 and subsequently revised in 1963. The present revision of the standard has been taken up to incorporate the modification necessary in the light of experience gained in its use and also to bring it in line with the latest thinking on the subject.

0.2.1 The requirements for aggregates for mass concrete have been included and it is proposed to withdraw IS:515-1959*when this standard is printed.

0.3 The limiting values for the permissible deleterious materials in the aggregates, aggregate abrasion value and soundness test for aggregates have been revised. Recommendations have been included for the size of aggregates for mass concrete. The four grading zones for fine aggregates as specified in the earlier version of the standard have not been changed. These four grading zones become progressively finer from Grading Zone I to Grading Zone IV (see Table 4). The fine aggregates within each of these grading zones are suitable for making concrete, but to make concrete of high strength and durability, the mix proportions should be chosen according to the grading characteristics of the fine aggregates used; the ratio of fine to coarse aggregate being reduced as the fine aggregate becomes finer from Grading Zones I to IV. In particular, the correct design of the mix becomes increasingly important as the grading of the fine aggregate approaches the coarse outer limit of Grading Zone I or the fine outer limit of Grading Zone IV, and the suitability of a given fine aggregate grading may, in some circumstances, depend on the grading and shape of the coarse aggregate. It is sometimes found that a fine aggregate which lies in one grading zone and near the border of another does not

*Since withdrawn

remain consistently in one zone but fluctuates between the two. It is therefore, desirable to choose a suitable ratio of fine to coarse aggregate proportions of the concrete to allow some fluctuations in the grading zone of the fine aggregate.

0.3.1 The four grading zones indicated in this standard are meant to cover the use of the natural sands available in the country. It is, however, necessary to appreciate the limitations in either using a very coarse sand or a very fine sand and the need to make suitable changes in the mix design.

0.4 Investigations have shown that the bulk density is affected by the size of the container used to determine it. Secondly there is an increasing tendency to batch concrete by weight rather than by volume. Hence as in 1963 version of the standard, the provisions regarding bulk density have not been included.

0.5 Whilst the requirements specified in this standard generally meet the normal-requirements for most of the concrete works, there might be special cases where certain requirements other than those specified in the standard might have to be specified; in such case, such special requirements, the test required and the limits for such tests may be specified by the purchaser.

0.6 Indian Standards Methods of test for aggregates for concrete [IS:2386 (Part I)-1963 to IS:2386 (Part VIII)-1963] are necessary adjuncts to this standard. For sampling of aggregates, reference may be made to IS:2430-1969.

0.7 This standard contains clauses **3.2.1**, **3.4**, **3.5**, **6.2**, **6.3** and **6.4** which call for agreement between purchaser and supplier and requires the supplier to furnish technical information as given in Appendix A.

0.8 Titles of standards referred to in the various clauses of this standard are given in Appendix B.

0.9 For the purpose of deciding whether a particular requirement of this standard is complied with, the final value, observed or calculated, expressing the result of a test or analysis, shall be rounded off in accordance with IS:2-1960. The number of significant places retained in the rounded off value should be the same as that of the specified value in this standard.

1. SCOPE

1.1 This standard covers the requirements for aggregates, crushed or uncrushed, derived from natural sources, such as river terraces and riverbeds, glacial deposits, rocks, boulders and gravels, for use in the production of concrete for normal structural purposes including mass concrete works.

1. SCOPE

1.1 This standard covers the requirements for aggregates, crushed or uncrushed, derived from natural sources, such as river terraces and riverbeds, glacial deposits, rocks, boulders and gravels, for use in the production of concrete for normal structural purposes including mass concrete works.

2. TERMINOLOGY

2.0 For the purpose of this standard, the following definitions shall apply.

NOTE — A comprehensive standard covering glossary of terms relating to aggregates for concrete is under preparation. The standard when published will include the definitions covered under 2.1 to 2.3.

2.1 Fine Aggregate — Aggregate most of which passes 4.75-mm IS Sieve and contains only so much coarser material as permitted in 4.3.

2.1.1 Natural Sand — Fine aggregate resulting from the natural disintegration of rock and which has been deposited by streams or glacial agencies.

2.1.2 Crushed Stone Sand — Fine aggregate produced by crushing hard stone.

2.1.3 Crushed Gravel Sand — Fine aggregate produced by crushing natural gravel.

2.2 Coarse Aggregate — Aggregate most of which is retained on 4.75-mm IS Sieve and containing only so much finer material as is permitted for the various types described in this standard.

NOTE - Coarse aggregate may be described as:

- a) uncrushed gravel or stone which results from natural disintegration of rock,
- b) crushed gravel or stone when it results from crushing of gravel or hard stone, and
- c) partially crushed gravel or stone when it is a product of the blending of (a) and (b).

2.3 All-in-Aggregate — Material composed of fine aggregate and coarse aggregate.

3. QUALITY OF AGGREGATES

3.1 General — Aggregate shall consist of naturally occurring (crushed or uncrushed) stones, gravel and sand or combination thereof. They shall be hard, strong, dense, durable, clear and free from veins and adherent coating; and free from injurious amounts of disintegrated pieces, alkali, vegetable matter and other deleterious substances. As far as possible, flaky, scoriaceous and elongated pieces should be avoided.

IS: 383-1970

3.2 Deleterious Materials – Aggregates shall not contain any harmful material, such as pyrites, coal, lignite, mica, shale or similar laminated material, clay, alkali, soft fragments, sea shells and organic impurities in such quantity as to affect the strength or durability of the concrete. Aggregates to be used for reinforced concrete shall not contain any material liable to attack the steel reinforcement. Aggregates which are chemically reactive with alkalies of cement are harmful as cracking of concrete may take place.

Note — Aggregates petrographically similar to known reactive types or aggregates which, on the basis of service history or laboratory experiments, are suspected to have reactive tendency should be avoided or used only with cements of low alkalies [not more than 0.6 percent as sodium oxide (Na_2O)], after detailed laboratory studies. Use of pozzolanic cement and certain pozzolanic admixtures may be helpful in control-ling alkali aggregate reaction.

3.2.1 Limits of Deleterious Materials — The maximum quantity of deleterious materials shall not exceed the limits specified in Table 1 when tested in accordance with IS:2386-1963. However, the engineer-in-charge at his discretion, may relax some of the limits as a result of some further tests and evidence of satisfactory performance of the aggregates.

3.3 Aggregate Crushing Value — The aggregate crushing value, when determined in accordance with IS: 2386 (Part IV)-1963 shall not exceed 45 percent for aggregate used for concrete other than for we tring surfaces, and 30 percent for concrete for wearing surfaces, such as runways, roads and pavements.

3.4 Aggregates Impact Value — As an alternative to 3.3 the aggregate impact value may be determined in accordance with the method specified in IS:2386 (Part IV)-1963. The aggregate impact value shall not exceed 45 percent by weight for aggregates used for concrete other than for wearing surfaces and 30 percent by weight for concrete for wearing surfaces, such as runways, roads and pavements.

3.5 Aggregate Abrasion Value — Unless otherwise agreed to between the purchaser and the supplier, the abrasion value of aggregates, when tested in accordance with the method specified in IS:2386 (Part IV)-1963 using Los Angeles machine, shall not exceed the following values:

| a) | For aggregates to be used in | 30 percent |
|------------|-------------------------------|------------|
| | concrete for wearing surfaces | |

b) For aggregates to be used in 50 percent other concrete

3.6 Soundness of Aggregate—For concrete liable to be exposed the action of frost, coarse and fine aggregates shall pass a sodium or magnesium sulphate accelerated soundness test specified in IS:2386 (Part V)-1963, the limits being set by agreement between the purchaser and the supplier,

except that aggregates failing in the accelerated soundness test may be used if they pass a specified freezing and thawing test satisfactory to the user.

NOTE — As a general guide, it may be taken that the average loss of weight after 5 cycles shall not exceed the following:

| a) For fine aggregate | 10 percent when tested with sodium sulphate (Na _s SO ₄), and |
|-------------------------|--|
| | 15 percent when tested with magnesium sulphate (MgSO4) |
| b) For coarse aggregate | 12 percent when tested with sodium sulphate (Na_3SO_4), and |
| | 18 percent when tested with magnesium sulphate (MgSO4) |

4. SIZE AND GRADING OF AGGREGATES

4.1 Single-Sized Coarse Aggregates — Coarse aggregates shall be supplied in the nominal sizes given in Table 2. For any one of the nominal sizes, the proportion of other sizes, as determined by the method described in IS:2386 (Part I)-1963 shall also be in accordance with Table 2.

4.1.1 Coarse Aggregate for Mass Concrete — Coarse aggregate for mass concrete works shall be in the sizes specified in Table 3.

4.2 Graded Aggregates — Graded coarse aggregates may be supplied in the nominal sizes given in Table 2.

4.3 Fine Aggregates — The grading of fine aggregates, when determined as described in IS:2386 (Part I)-1963 shall be within the limits given in Table 4 and shall be described as fine aggregates, Grading Zones I, II, III and IV. Where the grading falls outside the limits of any particular grading zone of sieves other than 600-micron IS Sieve by a total amount not exceeding 5 percent, it shall be regarded as falling within that grading zone. This tolerance shall not be applied to percentage passing the 600-micron IS Sieve or to percentage passing any other sieve size on the coarse limit of Grading Zone I or the finer limit of Grading Zone IV.

4.4 All-in-Aggregates — If combined aggregates are available they need not be separated into fine and coarse, but necessary adjustments may be made in the grading by the addition of single-sized aggregates. The grading of the all-in-aggregate, when analyzed, as described in IS:2386 (Part I)-1963 shall be in accordance with Table 5.

TABLE 1 LIMITS OF DELETERIOUS MATERIALS

(Clause 3.2.1)

| Sl No. | Deleterious Substance | Method of Test | FINE AGGREGATE Percentage by Weight, Max | | COARSE AGGREGATI PERCENTAGE BY WEIGHT, Max | |
|-----------|---|---------------------------------|--|---------|--|---------|
| | | | Uncru- shed | Crushed | Uncru- shed | Crushed |
| (1) | (2) | (3) | (4) | (5) | (6) | (7) |
| i) | Coal and lignite | IS : 2386 (Part II)- 1963 | 1.00 | 1.00 | 1.00 | 1.00 |
| ii) | Clay lumps | do | 1.00 | 1.00 | 1.00 | 1.00 |
| iii) | Materials finer than 75-µ IS Sieve | IS : 2386 (Part I)- 1963 | 3∙00 | 15.00 | 3∙∪0 | 3∙00 |
| iv) | Soft fragments | IS : 2386 (Part II)- 1963 | - | | 3.00 | - |
| v) | Shale | do | 1.00 | | ~ | |
| vi) | Total of percentages of all deleterious materials (except mica) includ- ing Sl No. (i) to (v) for col 4, 6 and 7 and Sl No. (i) and (ii) for col 5 only | . | 5∙00 | 2.00 | 5.00 | 5 00 |

Note 1 — The presence of mica in the fine aggregate has been found to rediconsiderably the durability and compressive strength of concrete and further investitions are underway to determine the extent of the deleterious effect of mica. I advisable, therefore, to investigate the mica content of fine aggregate and m suitable allowances for the possible reduction in the strength of concrete or mortar.

NOTE 2 — The aggregate shall not contain harmful organic impurities [tested accordance with IS:2386 (Part II)-1963] in sufficient quantities to affect adver the strength or durability of concrete. A fine aggregate which fails in the test organic impurities may be used, provided that, when tested for the effect of orga impurities on the strength of mortar, the relative strength at 7 and 28 days, reporte accordance with 7 of 15: 2386 (Part VI)-1963 is not less than 95 percent.

8

TABLE 2 COARSE AGGREGATES

•

(Clauses 4.1 and 4.2)

| IS SIEVE Designa- | PERCENTAGE PASSING FOR SINGLE-SIZED AGGREGATE OF NOMINAL SIZE | | | TE | PERCENTAGE PASSING FOR GRADED AGGREGATE OF NOMINAL SIZE | | | | | |
|----------------------|--|-----------|-----------|-----------|--|-----------|-----------|-----------|-----------|-----------|
| TION | 63 mm | 40 mm | 20 mm | 16 mm | 12·5 mm | 10 mm | 40 mm | 20 mm | 16 mm | 12.5 mm |
| (1) | (2) | (3) | (4) | (5) | (6) | (7) | (8) | (9) | (10) | (11) |
| 80 mm | 100 | | - | | — | | 100 | | | |
| 6 3 m m | 85 to 100 | 100 | - | _ | | - | | | | |
| 40 mm | 0 to 30 | 85 to 100 | 100 | | | | 95-to 100 | 100 | | - |
| 20 mm | 0 ta 5 | 0 to 20 | 85 to 100 | 100 | | | 30 to 70 | 95 to 100 | 100 | 100 |
| 16 mm | | _ | | 85 to 100 | 100 | | | | 90 to 100 | |
| 12·5 mm | _ | _ | - | | 85 to 100 | 100 | | _ | | 90 to 100 |
| 10 mm | 0 to 5 | 0 to 5 | 0 to 20 | 0 to 30 | 0 to 45 | 85 to 100 | 10 to 35 | 25 to 55 | 30 to 70 | 40 to 85 |
| 4·75 mm | | - | 0 to 5 | 0 to 5 | 0 to 10 | 0 to 20 | 0 to 5 | 0 to 10 | 0 to 10 | 0 to 10 |
| 2 36 mm | | — | | | | 0 to 5 | | | | |
| | | | | | | | | | | |

.

TABLE 3 SIZES OF COARSE AGGREGATES FOR MASS CONCRETE

(Clause 4.1.1)

| CLASS AND SIZE | IS SIEVE DESIGNATION | PERCENTAGE PASSING |
|--------------------------|-----------------------------|--------------------------------|
| Very large, 150 to 80 mm | 160 mm* 80 mm | 90 to 100 0 to 10 |
| Large, 80 to 40 mm | 80 mm 40 mm | 90 to 100 0 to 10 |
| Medium, 40 to 20 mm | 4 0 mm 20 mm | 90 to 100 0 to 10 |
| Small, 20 to 4.75 mm | 20 mm 4·75 mm 2·36 mm | 90 to 100 0 to 10 0 to 2 |

*There being no IS Sieve having an aperture larger than 100 mm a perforated plate complying with IS: 2405-1963 and having a square aperture of 160 mm may be used.

5. SAMPLING AND TESTING

5.1 Sampling — The method of sampling shall be in accordance with IS:2430-1969. The amount of material required for each test shall be as specified in the relevant method of test given in IS:2386 (Part I)-1963 to IS:2386 (Part VIII)-1963.

5.2 All tests shall be carried out as described in IS:2386 (Part I)-1963 to IS:2386 (Part VIII)-1963. Unless otherwise stated in the enquiry or order, duplicate tests shall be made in all cases and the results of both tests reported.

5.2.1 In the case of all-in-aggregates, for purposes of tests to verify its compliance with the requirements given in Table 1, and when necessary for such other tests as required by the purchaser, the aggregates shall be first separated into two fractions, one finer than 4.75-mm IS Sieve and the other coarser than 4.75-mm IS Sieve, and the appropriate tests shall be made on samples from each component, the former being tested as fine aggregate and the latter as coarse aggregate.

5.2.2 If further confirmation as to the satisfactory nature of an aggregate is required, tests may be made in accordance with 2 and 5 of IS:516-1959 with a view to comparing the properties of the concrete made with the aggregate under consideration with those of concrete made with an aggregate of known quality.

| | ((| Clause 4.3) | | |
|-------------|-------------------|--------------------|---------------------|--------------------|
| IS SIEVE | | PERCENTAGE | PASSING FOR | |
| DESIGNATION | Grading Zone I | Grading Zone 11 | Grading Zone III | Grading Zone IV |
| 10 mm | 100 | 100 | 100 | 100 |
| 4·75 mm | 90-100 | 90-100 | 90-100 | 95 -100 |
| 2·36 mm | 60-95 | 75-100 | 85-100 | 95-100 |
| 1·18 mm | 30-70 | 55-90 | 75-100 | 90-100 |
| 600 micron | 15-34 | 35-59 | 60-79 | 80-100 |
| 300 micron | 5-20 | 8-30 | 12-40 | 15-50 |
| 150 micron | 0-10 | 0-10 | 0-10 | 0-15 |

TABLE 4 FINE AGGREGATES

NOTE 1 --- For crushed stone sands, the dermissible limit on 150-micron IS Sieve is increased to 20 percent. This does not affect the 5 percent allowance permitted in 4.3 applying to other sieve sizes.

NOTE 2 — Fine aggregate complying with the requirements of any grading zone in this table is suitable for concrete but the quality of concrete produced will depend upon a number of factors including proportions.

NOTE 3 — Where concrete of high strength and good durability is required, fine aggregate conforming to any one of the four grading zones may be used, but the concrete mix should be properly designed. As the fine aggregate grading becomes progressively finer, that is, from Grading Zones I to IV, the ratio of fine aggregate to coarse aggregate should be progressively reduced. The most suitable fine to coarse ratio to be used for any particular mix will, however, depend upon the actual grading, particle shape and surface texture of both fine and coarse aggregates.

NOTE 4 — It is recommended that fine aggregate conforming to Grading Zone IV should not be used in reinforced concrete unless tests have been made to ascertain the suitability of proposed mix proportions.

| | TABLE 5 | ALL-IN-AGGREGATE ((Clause 4.4) | GRADING |
|-------------------------|---------|--------------------------------------|----------------------|
| IS SIEVE Designation | | PERCENTAGE PASSING FO | RALL-IN-AGGREGATE OF |
| DESIGNATION | | 40 mm Nominal Size | 20 mm Nominal Size |
| 80 mm | | 100 | |
| 40 mm | | 95 to 100 | 100 |
| 20 mm | | 45 to 75 | 95 to 100 |
| 4·75 mm | | 25 to 45 | 30 to 50 |
| 600 micron | | 8 to 30 | 10 to 35 |
| 150 micron | | 0 to 6 | 0 to 6 |

6. SUPPLIER'S CERTIFICATE AND COST OF TESTS

6.1 The supplier shall satisfy himself that the material complies with the requirements of this standard and, if requested, shall supply a certificate to this effect to the purchaser.

6.2 If the purchaser requires independent tests to be made, the sample for such tests shall be taken before or immediately after delivery, according to the option of the purchaser, and the tests carried out in accordance with this standard and on the written instructions of the purchaser.

6.3 The supplier shall supply free of charge the material required for tests.

6.4 The cost of the tests carried out under 6.2 shall be borne by:

- a) the supplier, if the results show that the material does not comply with this standard; and
- b) the purchaser, if the results show that the material complies with this standard.

APPENDIX A

(*Clause* 0.8)

INFORMATION TO BE FURNISHED BY THE SUPPLIER

A-1. DETAILS OF INFORMATION

A-1.1 When requested by the purchaser or his representative, the supplier shall provide the following particulars:

- a) Source of supply, that is, precise location of source from where the materials were obtained;
- b) Trade group of principal rock type present (see Appendix C);
- c) Physical characteristics (see Appendix C);
- d) Presence of reactive minerals; and
- e) Service history, if any.

A-1.2 Subject to prior agreement, the supplier shall furnish such of the following additional information, when required by the purchaser:

- a) Specific gravity,
- b) Bulk density,

- c) Moisture content,
- d) Absorption value,
- e) Aggregate crushing value or aggregate impact value,
- f) Abrasion value,
- g) Flakiness-index,
- h) Elongation-index,
- j) Presence of deleterious materials,
- k) Potential reactivity of aggregate, and
- m) Soundness of aggregate.

APPENDIX B

(Clause 0.9)

TITLES OF REFERRED STANDARDS

- IS: 2-1960 Rules for rounding off numerical values (revised)
- IS:515-1959 Specification for natural and manufactured aggregates for use in mass concrete
- IS:516-1959 Methods of test for strength of concrete

IS:2386 Methods of test for aggregates for concrete:

(Part I)-1963 Particle size and shape

- (Part II)-1963 Estimation of deleterious materials and organic impurities
- (Part^{*}III)-1963 Specific gravity, density, voids, absorption and bulking

(Part IV)-1963 Mechanical properties

(Part V)-1963 Soundness

(Part VI)-1963 Measuring mortar making properties of fine aggregate

* Since withdrawn

(Part VII)-1963 Alkali aggregate reactivity

(Part VIII)-1963 Petrographic examination

1S:2405-1963 Wire cloth and perforated plates for industrial sieves

IS:2430-1969 Methods for sampling of aggregates for concrete

APPENDIX C

(Clause A-1.1)

DESCRIPTION AND PHYSICAL CHARACTERISTICS OF AGGREGATES FOR CONCRETE

C-1. GENERAL HEADINGS

C-1.1 To enable detailed reports on aggregates to be framed on a comparable basis, the following general headings under which the appropriate information may be given are suggested as a guide:

- a) Trade Group For example, granite, limestone and sandstone (see C-2.1);
- b) Petrological Name and Description The correct petrological name should be used and should be accompanied by a brief description of such properties as hardness, colour, grain, imperfections, etc;
- c) Description of the Bulk The degree of cleanliness, that is, freedom from dust, should be stated and reference made to the presence of any pieces not representative of the bulk, such as elongated or flaky pieces;
- d) Particle Shape See C-3; and
- e) Surface Texture See C-3.

C-2. NOMENCLATURE OF ROCK

C-2.0 The technical nomenclature of rocks is an extensive one and for practical purposes it is sufficient to group together with those rocks having certain petrological characteristics in common. Accordingly, the list of trade groups given in **C-2.1** is adopted for the convenience of producers and users of stone.

C-2.1 Trade Groups of Rocks Used as Concrete Aggregate

Names of trade groups: Granite, Gabbro, Aplite, Dolerite, Rhyolite, Basalt, Sandstone, Limestone, Granulite, Gneiss, Schist and Marble

IS:383-1970

C-2.1.1 List of Rocks Placed Under the Appropriate Trade Groups — The correct identification of a rock and its placing under the appropriate trade group shall be left to the decision of the Geological Survey of India or any competent geologist.

IGNEOUS ROCKS

| - | | |
|----------------------|--------------------------|--------------|
| | Granite Group | |
| Granite | 2 | Granodiorite |
| Granophyre | | Diorite |
| •••••••••••• | | Syenite |
| | Gabbro Group | • |
| Gabbro | cluster croup | Peridotite |
| Norite | | Pyroxenite |
| Anorthosite | ·~ · | Epidiorite |
| 1 Million Millionico | Aplite Group | |
| Anlita | Aprice Group | Quartz reef |
| Aplite Porphyry | | ~~~~ |
| Forpinyry | Dolerite Group | |
| The location | Dolerile Group | Lamprophyre |
| Dolerite | Di l'in Count | Damprophyre |
| | Rhyolite Group | Felsite |
| Rhyolite | | Pumicite |
| Trachyte | | rumene |
| | Basalt Group | |
| Andesite | | Basalt |
| SED | IMENTARY ROCKS | |
| | Sandstone Group | |
| Sandstone | Sundatorie Orionp | Arkose |
| Quartzite | | Graywacke |
| Quartzhe | | Grit |
| | Limestone Group | |
| Limestone | Limestone Group | Dolomite |
| Limestone | | 20101111 |
| MET | AMORPHIC ROCKS | 6 |
| Gra | mulite and Gneiss Groups | |
| Granite gneiss | - | Amphibolite |
| Composite gneiss | | Granulite |
| | Schist Group | |
| Slate | • | Phyllite |
| | | Schist |
| | Marble Group | |
| Marble | • | Crystalline |
| | | Limestone |
| | | |
| | 15 | |

15

IS: 383 - 1970

C-3. PARTICLE SHAPE AND SURFACE TEXTURE

C-3.1 The external characteristics of any mixture of mineral aggregate include a wide variety of physical shape, colour and surface condition. In order to avoid lengthy descriptions, it may be convenient to apply to distinctive group types of aggregates some general term which could be adopted.

C-3.2 The simple system shown in Tables 6 and 7 has, therefore, been devised and is put forward in the hope that it will facilitate defining the essential features of both particle shape and surface characteristics.

C-3.3 Surface characte: istics have been classified under five headings or groups. The grouping is broad; it does not purport to be a precise petrographical classification but is based upon a visual examination of hand specimens. With certain materials, however, it may be necessary to use a combined description with more than one group number for an adequate description of the surface texture, for example, crushed gravel, 1 and 2; oclites 3 and 5.

| | TABLE 6 PARTIC | LE SHAPE | |
|-----------------------------|---|--|---|
| | (Clause C-3 | 5.2) | |
| CLASSIFICATION | DESCRIPTION | ILLUSTRA- TIONS OF CHARACTERIS- TIC SPECIMENS | |
| (1) | (2) | (3) | (4) |
| Rounded | Fully water worn or com- pletely shaped by attrition | Fig. 1 | River or seashore gravels; desert, seashore and windblown sands |
| Irregular or partly rounded | Naturally irregular, or partly shaped by attrition, and having rounded edges | Fig. 2 | Pit sands and gravels; land or dug flints; cuboid rock |
| Angular | Possessing well-defined edges formed at the inter-section of roughly planar faces | Fig. 3 | Crushed rocks of all types; talus; screes |
| Flaky | Material, usually angular, of which the thickness is small relative to the width and/or length | Fig. 4 | Laminated rocks |

16

TABLE 7 SURFACE CHARACTERISTICS OF AGGREGATES

(Clause C-3.2)

| GROUP | SURFACE TEXTURE | Example |
|-------|-------------------------|---|
| 1 | Glassy | Black flint |
| 2 | Smooth | Chert, slate, marble, some rhyolite |
| 3 | Granular | Sandstone, oolites |
| 4 | Crystalline | Fine: Basalt, trachyte, keratophyre |
| | | Medium: Dolerite, granophyre, granulite, microgra- nite, some limestones, many dolomites |
| | | Coarse: Gabbro, gneiss, granite, granodiorite, syenite |
| 5 | Honey combed and porous | Scoriae, pumice, trass |




FIG. 1 PARTICLE SHAPE: ROUNDED




FIG. 2 PARTICLE SHAPE: IRREGULAR




FIG. 3 PARTICLE SHAPE: ANGULAR




FIG. 4 PARTICLE SHAPE: FLAKY

| (Continued from page 2) | |
|---------------------------------|--|
| Members | Representing |
| SHRI V. K. GHENEKAR | Structural Engineering Research Centre (CSIR), Roorkee |
| SHRI A. S. PRASADA RAO (Alta | rnate) |
| Shri K. C. Ghosal | Sahu Cement Service, New Delhi |
| SHRI V. N. GUNAJI | Public Works Department, Government of Maharashtra |
| Shri P. J. Jagus | The Associated Cement Co Ltd, Bombay |
| SHRI S. R. KULKARNI | M. N. Dastur & Co (P) Ltd, Calcutta |
| SHRI B. C. PATEL (Alternate) | |
| SHRI G. C. MATHUR | National Buildings Organization, New Delhi |
| SHRI P. C. JAIN (Alternate) | |
| DR P. K. MOHANTY | Tor-Isteg Steel Corporation, Calcutta |
| DR R. S. PRASAD (Alternate) | |
| Shri K. K. Nambiar | In personal capacity ('Ramanalaya', 11 First Crescent Park Road, Gandhinagar, Adyar, Madras 20) |
| Dr M. L. Puri | Central Road Research Institute (CSIR), New Delhi |
| Shri N. S. Ramaswamy | Roads Wing (Ministry of Transport & Shipping) |
| SHEI R. P. SIKKA (Alternate) | |
| SHRI T. N. S. RAO | Gammon India Ltd, Bombay |
| SHRI S. R. PINHEIRO (Alternate |) |
| SUPERINTENDING ENGINEER | Central Public Works Department. New Delhi |
| SHRI S. G. VAIDYA (Alternate) | |
| SHRI N. M. THADANI | In personal capacity (82, Marine Drive, Bombay 2) |
| Col J. M. Tolani | Engineer-in-Chiel's Branch, Army Headquarters, New Delhi |
| MAJ D. D. SHARMA (Alternate) | |
| Dr H. C. VISVESVARAYA | Cement Research Institute of India, New Delhi |

Headquarters: Manak Bhavan, 9 Bahadur Shah Zafar Marg, NEW DELHI 110002 Telephones: 331 01 31, 331 13 75 Telegrams: Manaksanstha (Common to all Offices) Regional Offices: Telephone Central : Manak Bhavan, 9 Bahadur Shah Zafar Marg, (331 01 31 **NEW DELHI 110002** 1331 13 75 *Eastern : 1/14 C. I. T. Scheme VII M, V. I. P. Road, 36 24 99 Maniktola, CALCUTTA 700054 Northern : SCO 445-446, Sector 35-C. 2 18 43 CHANDIGARH 160036 3 16 41 41 24 42 Southern : C. I. T. Campus, MADRAS 600113 41 25 19 41 29 16 tWestern : Manakalaya, E9 MIDC, Marol, Andheri (East), 6 32 92 95 BOMBAY 400093 **Branch Offices:** 'Pushpak', Nurmohamed Shaikh Marg,/Khanpur, 2 63 48 AHMADABAD 380001 2 63 49 Peenva Industrial Area 1st Stage, Bangalore Tumkur Road (38 49 55 BANGALORE 560058 38 49 56 Gangotri Complex, 5th Floor, Bhadbhada Road, T. T. Nagar, 6 67 16 **BHOPAL 462003** Plot No. 82/83, Lewis Road, BHUBANESHWAR 751002 5 3/6 27 53/5. Ward No. 29, R.G. Barua Road, 5th Byelane, 3 31 77 **GUWAHATI 781003** 5-8-56C L. N. Gupta Marg (Nampally Station Road). 23 10 83 HYDERABAD 500001 6 34 71 R14 Yudhister Marg, C Scheme, JAIPUR 302005 6 98 32 r21 68 76 117/418 B Sarvodaya Nagar, KANPUR 208005 121 82 92 Patliputra Industrial Estate, PATNA 800013 6 23 05 T.C. No. 14/1421. University P.O., Palayam r 6 21 04 TRIVANDRUM 695035 62117 Inspection Offices (With Sale Point): Pushpanjali, First Floor, 205-A West High Court Road. 2 51 71 Shankar Nagar Square, NAGPUR 440010

Institution of Engineers (India) Building, 1332 Shivaji Nagar, 5 24 35 PUNE 411005

•Sales Office in Calcutta is at 5 Chowringhee Approach, P. O. Princep 27 68 00 Street, Calcutta 700072

†Sales Office in Bombay is at Novelty Chambers, Grant Road, 89 65 28 Bombay 400007 ‡Sales Office in Bangalore is at Unity Building, Narasimharaja Square, 22 36 71

Bangalore 560002

Reprography Unit, BIS, New Delhi, India